



Instructions:



SPCA Kids


1 Start with a square piece of paper,



2 Fold the paper in half.

approximately 15cm x 15cm.

- 3 Next, turn the paper and bring edges to the centre crease.
- 4 Fold the paper in half along the crease.



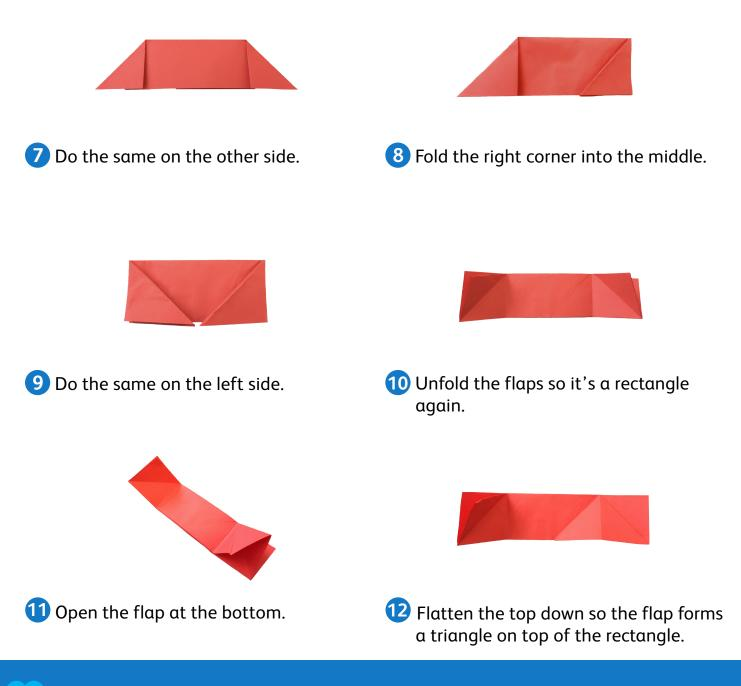
- 5 Unfold the paper you should have four equal rectangles.
- 6 Fold the paper together again and fold the right and left corners down.





Instructions continued:

SPCA Kids







Instructions continued:

SPCA Kids



13 Do the same thing on the left side.



14 Flip your paper over and do the same thing to those flaps.



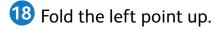


- **15** Fold the right side of the left triangle along the middle.
- **16** Do the same thing to the right side.



Flip the paper over and do the same thing to the other triangles.

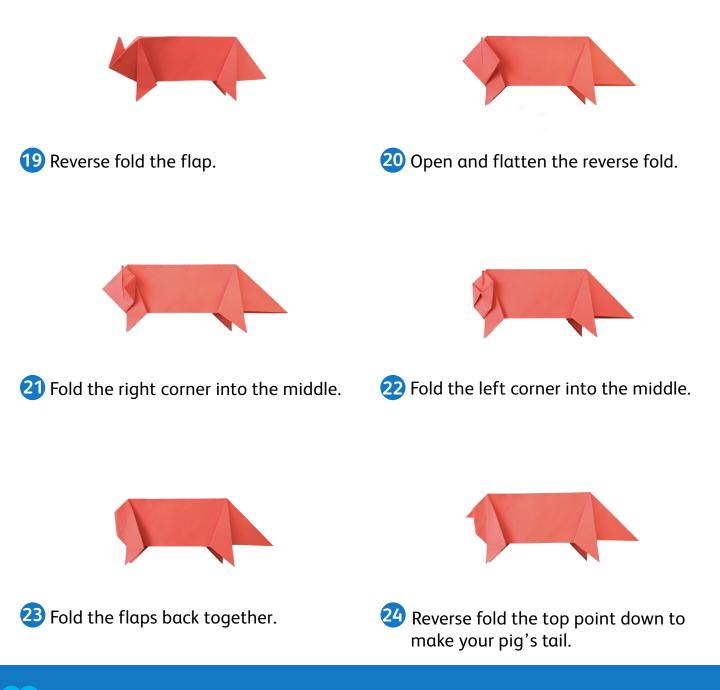








Instructions continued:







Instructions continued:

